

Effects of Cabin Filter on Ultrafine Particle Concentrations inside Passenger Cars

L. Tartakovsky¹, G. Ben-Haim¹, J. Czerwinski², D. Popescu¹

¹ - Technion – Israel Institute of Technology, Haifa, IL; ²- Berne University of Applied Sciences, Biel, CH

Introduction

Vehicle emissions that include particles and harmful gases negatively influence the cardiovascular, respiratory and immune systems, thus increasing the risk of stroke and cancer. Ultrafine particles (UFP) were found to be penetrating through the blood cells into the human brain, liver etc. with respective negative health effects.

UFP after being emitted from the vehicle's exhaust system remain in the air and enter the vehicles cabin, thus exposing the driver and the passengers.

Objectives

Study of UFP in-cabin concentrations in vehicles of various makes under different ventilation conditions and different initial UFP concentrations in the vehicle cabin.

Assessment of cabin filter effects on UFP concentrations inside a vehicle


Methodology

- Measurements without an OEM air filter, with genuine OEM-made filters of different types and a non-OEM air filter, influence of a retrofit high efficiency particle air filter.
- Effects of: ventilation mode, fan speed, outside UFP concentrations, vehicle age, initial UFP concentrations in the vehicle cabin, etc.
- UFP measurement –with DiSC type measuring device

Vehicle	Body Style	Cabin Volume, m³	Air Filter
New Vehicle 1	Hackback	2.568	Yes, OEM
	Station Wagon	2.718	Yes, OEM
New Vehicle 2	Hackback	2.633	Yes, OEM
New Vehicle 2	Hackback	2.633	Yes,non- OEM
New Vehicle 3	Hackback	2.490	Yes,OEM
New Vehicle 4	Sedan	2.893	Yes, low efficiency
Old Vehicle	Sedan	~ 2.5	Without any filter



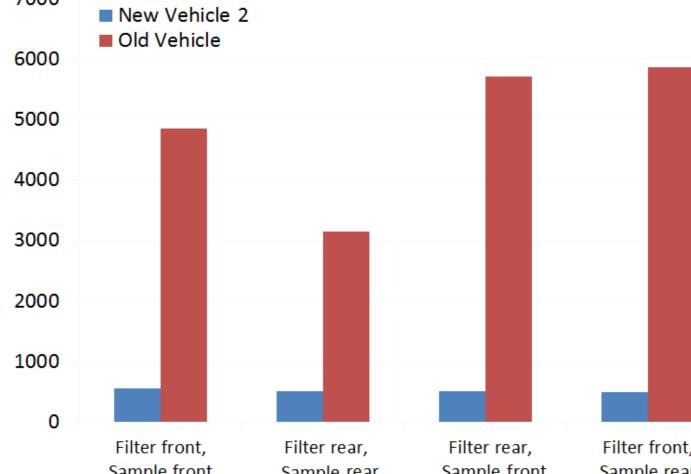
2 - laptop with DiSC software

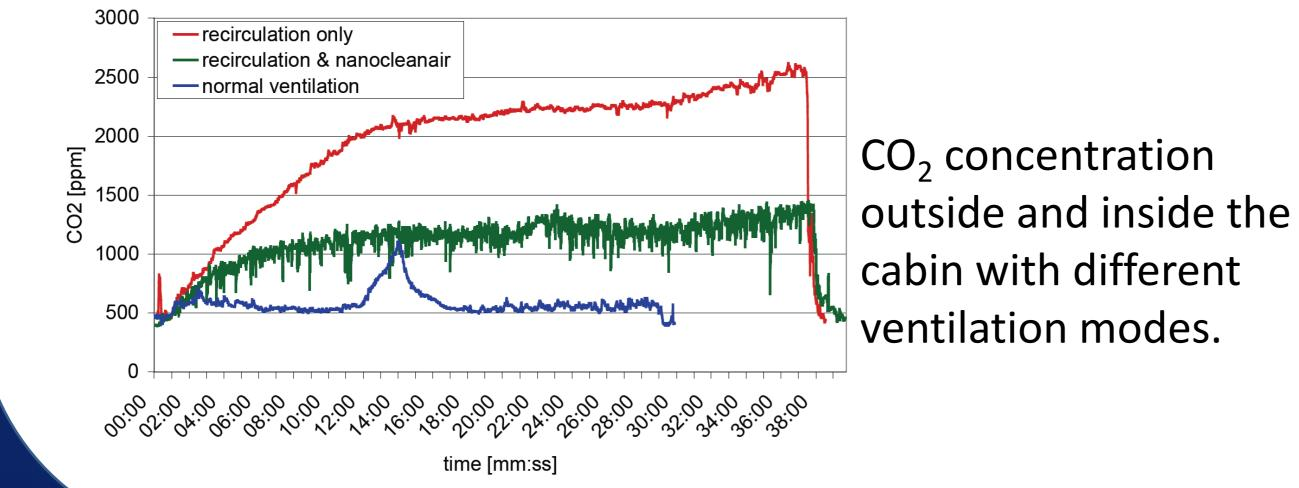


Results

1000 900 800 700 600 500 400 300 200 100 0 1.5 2.3 3.6 4.7 5. Air Velocity, m/s

Comparison of UFP steadystate number concentrations between the new and old vehicle at various sampling locations. Measurements with a retrofit HEPA filter Time to reach 4000 cm⁻³ (clean-office value) of UFP concentrations from an initial value of 90000 cm⁻³ for various speeds of the air exiting the ventilation channel

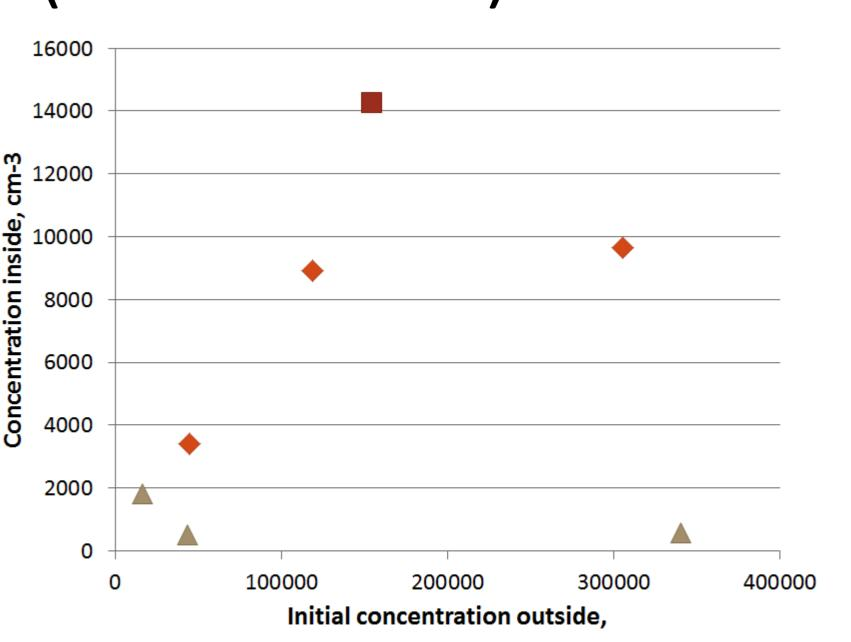




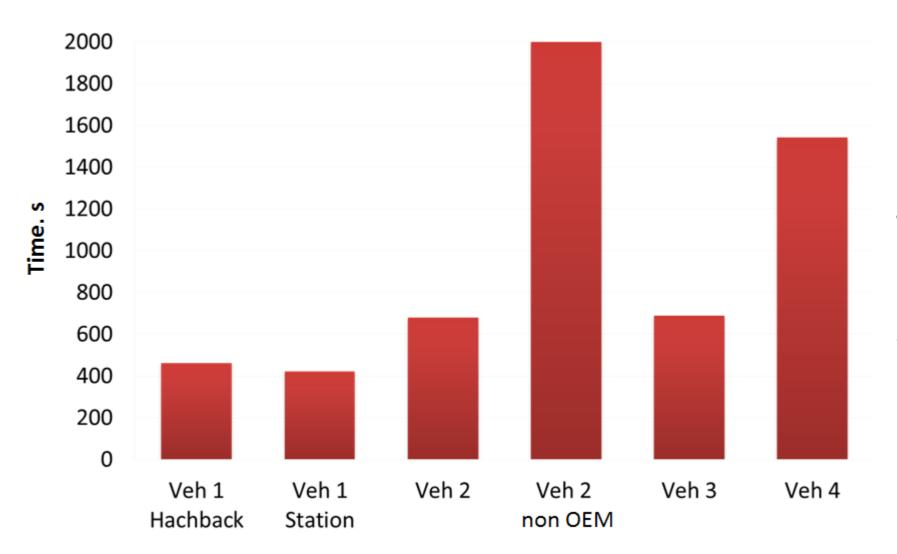
Results (Continuation)

♦ Veh 2 OEM Filter

UFP levels when the critical value of CO₂ (1500 ppm) is reached inside the cabin.

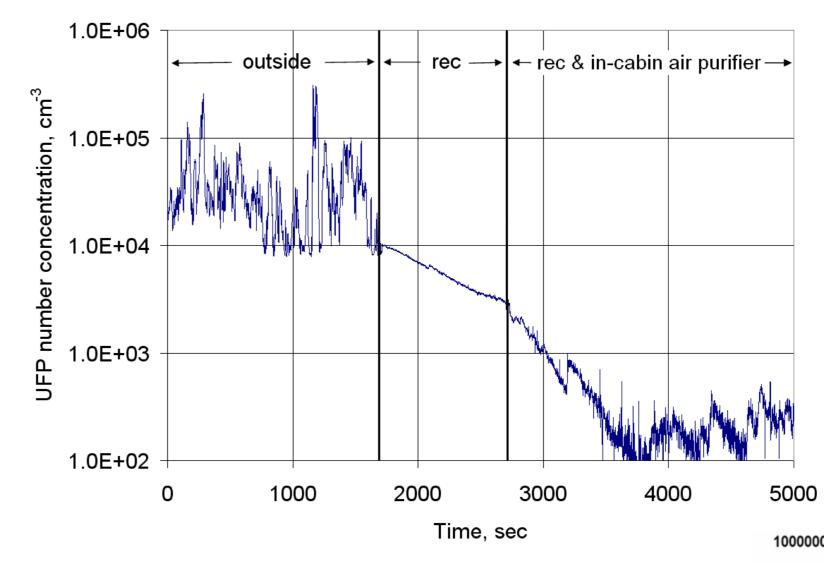


■Veh 2 Non OEM Filter



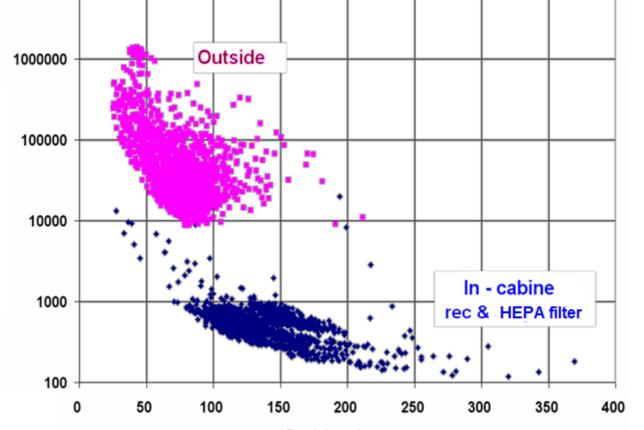
Time to reduce the concentration from 100000 to 4000 UFP per cm³ for different vehicle types and sizes

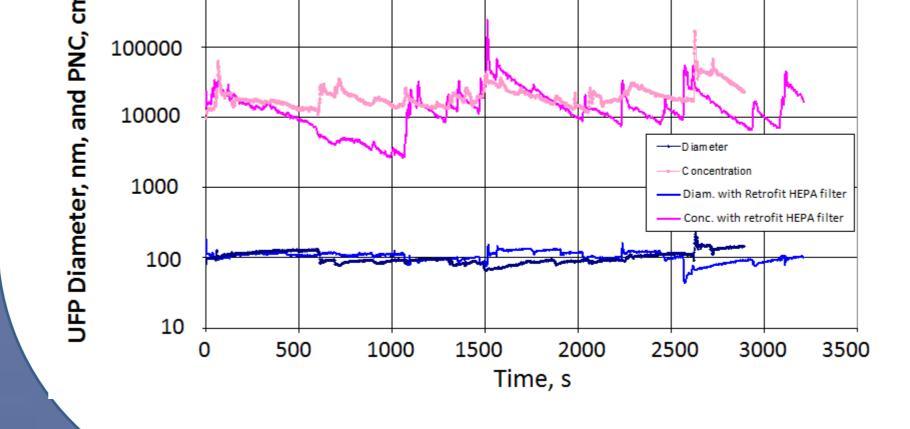
▲ Veh 2 retrofit HEPA Filter



UFP concentration outside and inside the cabin, with AC in recirculating mode and after starting the-retrofit HEPA filter

Example of UFP size and nr.
concentration measured outside
and inside a vehicle's cabin with the
retrofit HEPA filter functioning





Effects of in-cabin retrofit HEPA filter, inside a shuttle taxi that frequently opens its door for passengers


Conclusions

- The age of the car has an influence on the in-cabin UFP concentration.
- Increasing the ventilation intensity from 1.5 to 3.6 m/s significantly reduces the exposure time to high UFP concentrations.
- Application of the retrofit HEPA filter allowed a further reduction in the UFP number concentrations inside a car. In average, 17-20 min is required to achieve the maximal cleaning effect.
- Using the AC in the recirculation mode may result in increasing the CO₂ concentration to unacceptable levels.
- To achieve maximal efficiency of the cabin air filter, its size and design should be adapted to the vehicle type and its usage pattern.

Acknowledgements

Financial support of the Israeli Ministry of Environment Protection is highly appreciated.

Index



Contents

