## PAHs Emission on-line Monitoring by Proto-type Jet-REMPI-TOFMS

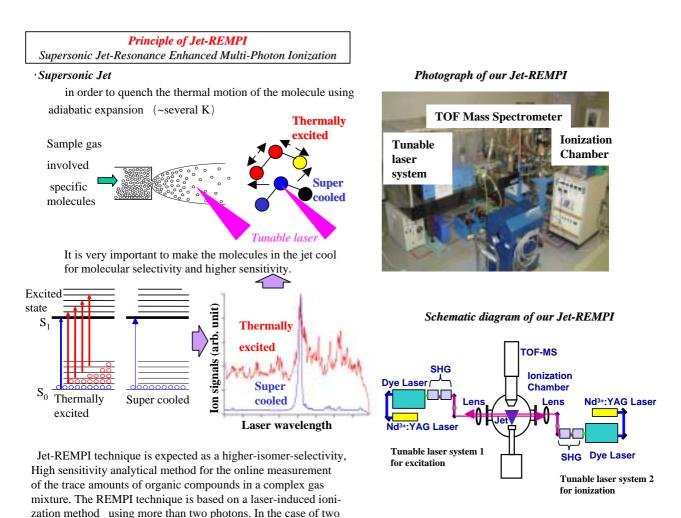
## Shun-ichi Hayashi<sup>1</sup>, Tetsuya Suzuki<sup>2</sup>, Michihiro Aimoto<sup>1</sup>, Shun-ichi Ishiuchi<sup>3</sup> and Masaaki Fujii<sup>3</sup> <sup>1</sup>Nippon Steel Corp., <sup>2</sup>Nippon Steel Techno Research Corp., <sup>3</sup>Tokyo Institute of Technology JAPAN

#### **INTRODUCTION**

Due to the adverse health effects of the polycyclic aromatic hydrocarbons (PAHs) emitted by diesel vehicles, the emission regulation are being strengthened. So far, GC/MS was utilized as the standard technique to evaluate the composition of the sample.

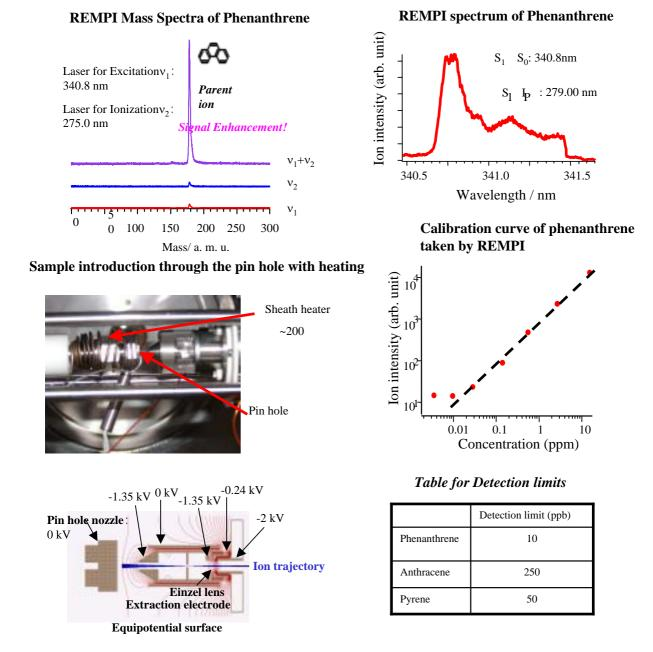
However, short time fluctuation of the combustion, which might lead to the dramatic change of the chemical concentration of the specific compound, cannot be observed. As a part of the motivation, we have been developed the proto-type apparatus for the real time monitoring of PAHs based on the Jet-REMPI (Supersonic Jet- Resonance Enhanced Multi-Photon Ionization)-TOFMS technique. Because combustion and pyrolysis products consist of highly complex mixtures containing several hundreds of different species, sophisticated analysis should be required not only to estimate their chemical composition but also to distinguish the isomers which have the much different toxicities.

In addition, PAHs have comparatively higher boiling points, so we designed the newly continuous sample gas introduction system instead of the conventional pulsed valve inlet. And also we improved the ion detection efficiency of the TOF-MS to evaluate PAHs with the concentration of several tens ppb with molecular selectivity.



Photon process, a first ultraviolet(UV) photon is used for excitation as the electronic state(typically the  $S_1$  state ) and the subsequent absorption of a second UV photon raises the internal energy above the of the molecules, thus forming a molecular ion.

This process is significantly enhanced only when the first step is in resonance with an electronically excited state, most preferably the lowest electronic state  $(S_1)$ . The spectral "fingerprint" of this electronic state can be obtained by changing the wavelength of the fine tunable laser and is, in general, molecule specific.



### **CONCLUSION & FUTURE PLAN**

We have been developing the real time monitoring apparatus with molecular selectivity and higher sensitivity for detection of PAHs and applying it for the quantification of PAHs. As the results, the detection limits of phenanthrene, anthracene and pyrene were evaluated about 10ppb, 250 ppb, and 50 ppb, respectively. Further research for getting higher sensitivity, e.g. introduction of the pulse counting system, are required and it is expected the direct combination with chassis dynamometer and the estimation of the relations of the emission of PAHs with the particulate matters, CO, Hydrocarbon and NOx at the next stage.

# PAHs Emission on-line Monitoring by Proto-type Jet-REMPI-

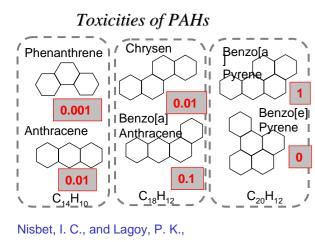
**TOFMS**ichi Hayashi<sup>1</sup>, Tetsuya Suzuki<sup>2</sup>, Michihiro Aimoto<sup>1</sup>, Shun-ichi Ishiuchi<sup>3</sup> and Masaaki Fujii<sup>3</sup> <sup>1</sup>Nippon Steel Corp., <sup>2</sup>Nippon Steel Techno Research Corp., <sup>3</sup>Tokyo Inst. Technol. JAPAN

## Introduction

Due to adverse the health effects of the polycyclic aromatic hydrocarbons (PAHs) emitted by diesel vehicles, the emission regulation are being strengthened. So far, GC/MS was utilized as the standard technique to evaluate the composition of the sample.

However, short time fluctuation of the combustion, which might lead to the dramatic change of the chemical concentration of the specific compound, cannot be observed. As a part of the motivation, we have been developed the proto-type apparatus for the real time monitoring of PAHs based on the Jet-REMPI (Supersonic Jet- Resonance Enhanced Multi-Photon Ionization)-TOFMS technique. Because combustion and pyrolysis products consist of highly complex mixtures containing several hundreds of different species, sophisticated analysis should be required not only to estimate their chemical composition but also to distinguish the isomers which have the much different toxicities.

In addition, PAHs have comparatively higher boiling points, so we designed the newly continuous sample gas introduction system instead of the conventional pulsed valve inlet. And also we improved the ion detection efficiency of the TOF-MS to evaluate PAHs with the concentration of several tens ppb with molecular selectivity.



Regulatory Toxicology and Pharmacology 16 (1992)

