16th ETH-Conference on Combustion Generated Nanoparticles June 24th – 27th 2012

Nanoparticle emissions from spark ignition engines powered by n-butanol blends

Martin Pechout, Miroslav Trnka and Michal Vojtisek-Lom

Technical University of Liberec, Czech Republic martin.pechout@tul.cz, michal.vojtisek@tul.cz

The paper reports on experimental investigation of the effects of introducing n-butanol as a fuel, neat and blended in varying concentrations with gasoline, for a small four-stroke engine typical for garden equipment.

Internal combustion engines are an established, economical, reliable and practical prime mover of most road vehicles as well as many kinds of mobile machinery and equipment. They have also become, in many regions, the dominant source of air pollution in urban areas, and considerable efforts have been and are devoted to reducing exhaust emissions levels. Another challenge facing contemporary engines is their reliance on petroleum based fuels, which are subject to concerns about greenhouse gas emissions, instability in petroleum prices, and petroleum resources depletion. Transition to carbon neutral alternative fuels, preferably derived from renewable resources, is therefore desired. In this work, the potential of n-butanol as a drop-in substitute for gasoline in small engines in hand-held and garden equipment has been investigated.

Historically, for automobile spark ignition engines, various alcohols and other oxygenated fuels have been considered as neat fuels or gasoline extenders. In the existing vehicle fleet, the use of ethanol, the most widely used alcohol, is practically limited to blends in small concentrations with gasoline, due to its hygroscopicity, agressivity, substantially lower heat content, and high latent heat. Butanol is an oxygenated fuel with no aromatic content and relatively low toxicity. It can be produced from biomass, and has higher energy density, lower latent heat, lower hydroscopicity and lower aggressivity than ethanol. Butanol has a research octane number of 94, comparable to ordinary gasoline. Its oxygen content is 21.6%, and viscosity somewhat higher compared to gasoline. Investigation on an experimental single-cylinder research engine have shown that the combustion of n-butanol in terms of ignition delay, combustion variability, knock susceptibility and thermal efficiency, has been found to be similar to that of gasoline [1].

To maintain a stoichiometric air-fuel ratio at a given air flow through the engine, approximately 22% more n-butanol (by volume) is needed relative to gasoline, compared to approximately 48% more for neat ethanol and 39% for E-85. Butanol is available in four isomers, out of which n-butanol and iso-butanol can be practically used as engine fuel. Of these, n-butanol (1-butanol), which can be produced by acetone-butanol-ethanol (ABE) fermentation from biomass [2], has been examined here in terms of startability, material compatibility, combustion stability and efficiency and exhaust emissions. While garden equipment may not be a large contributor to the overall regional emissions, its exhaust is emitted in the immediate proximity of its operator. Therefore, in addition to the regulated gaseous pollutants, exhaust particle size distributions have been assessed. Previous experiments on an automobile engine have shown that particle number decreases with addition of n-butanol, but is higher for n-butanol than for gasoline [3].

The experiments were performed on a Honda GX-31 single-cylinder, 0.031-liter, 1.1 kW, air-cooled, four-stroke spark ignition engine, with sealed, non-adjustable carburetor, and with non-adjustable ignition timing. The engine was coupled to a hydraulic dynamometer constructed in-house, comprising of a hydraulic motor delivering pressurized hydraulic fluid into a computer-controlled pressure valve, by which the pressure of the hydraulic fluid, and hence the motor torque, is controlled. The engine throttle was controlled manually. The engine was operated on ordinary automotive gasoline, on neat n-butanol, and on mixtures of 15%, 30%, 50%, 85% n-butanol with gasoline by volume.

The exhaust gases were routed into a pipe, from which a sample was taken for gaseous analyzers (heated flame ionization detector for hydrocarbons, non-dispersive infra-red analyzers for carbon monoxide and carbon dioxide, chemiluminescence analyzer for nitrogen oxides), another sample was routed into a partial flow dilution tunnel fabricated for this purpose, and the remaining gases were drawn, together with air surrounding the engine, by the laboratory ventilation duct. The flow in the partial flow dilution tunnel was maintained by an industrial vacuum cleaner operated at constant power. Diluted exhaust was sampled by a particle classifier / spectrometer (Engine Exhaust Particle Sizer, TSI).

The engine was operated at fourteen steady-state points at idle (around 1000 rpm, points 1 and 14) and at three loads – at full load and at 50% and 75% of maximum torque attained on gasoline – at 5000, 6000, 7000 and 8000 rpm. At lower rpm, the engine operation was unstable at higher loads, especially with higher shares of n-butanol. Each operating point was tuned by hand until desired engine rpm and torque was reached and was relatively stable, after which the engine remained at this point for at least one minute. The sequence of the operating points was the same for all fuels, but the length of the entire test has therefore varied among the fuels. Given the very small size of the engine, no additional preconditioning took place.

For selected regimes, the concentrations of hydrocarbons are shown in the upper part, and the concentrations of carbon monoxide in the lower part, of Fig. 1. Left part of the graphs shows concentrations during operation at 6000 rpm and 50%, 75% and 100% load, right part shows operation at 8000 rpm and 100% load, transition into idle and idle. The measured concentrations of notably hydrocarbons suggest that temporary combustion instabilities have occurred at apparently random places throughout the tests, notably at idle. The measured concentrations of carbon monoxide were not constant, but oscillated at a period on the order of ten seconds, suggesting that the operation of the engine was not constant. It appears that the concentrations of both hydrocarbons and carbon monoxide have decreased with increasing share of n-butanol in the fuel, which appears to be, to a great extent, a result of the relative enleanment of the air-fuel mixture; the gasoline operation was almost entirely fuel-rich.

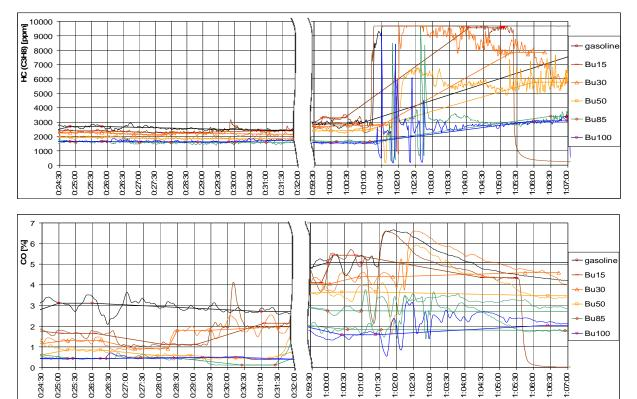


Fig. 1: Concentrations of HC (top) and CO (bottom) for 6000 rpm and all loads (left) and 8000 rpm and 100% load, transition into idle and idle (right)

The particle size distribution are shown in Fig. 2 for the following points: 5000 rpm and 50% load (upper left) and 75% load (upper right), 6000 rpm and 75% load (lower left) and 8000 rpm and full load (lower right). From Fig. 2, a prevailing trend particle concentrations decreasing with increasing share of n-butanol is observed. The data is, however, far from being uniform and linear. At 5000 rpm and 50% load, the concentrations in all size categories decrease slightly from gasoline to 50% butanol (Bu50), after which there is a marked decrease for neat butanol (Bu100). For 85% butanol (Bu85), the concentrations were close to gasoline during one set of tests, and close to Bu100 during another set of tests (not shown). For 5000 rpm and 75% load, the concentrations decline sharply from 0% to 30% of butanol, with effects of higher shares of butanol not being clearly discernable. At 6000 rpm and 75% load, the effects are not consistent between the two tests on Bu85, and a decrease in nucleation mode but a large emergence of accumulation mode became apparent for Bu100. Similar observations happened at several other operating points. Relative increase in accumulation mode is also apparent for 8000 rpm and full load, where, in general, particle concentrations otherwise decrease with increasing share of n-butanol.

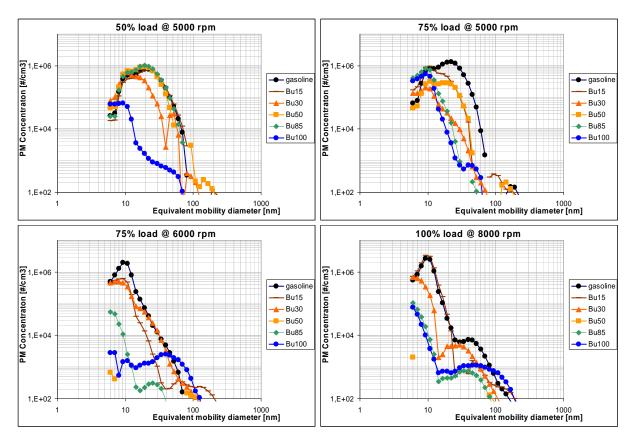


Fig. 2: Particle size distribution spectra for selected regimes

It can be argued that the reduction in particle emissions is, to a considerable extent, due to relative enleanment of the air-fuel mixture. In that case, if the engine can tolerate operating at leaner mixture, at least some reduction can be achieved by readjustment (or redesign or a non-reversible modification, as the carburetor does not allow for any adjustment) of the carburetor. If the engine cannot tolerate operating at leaner mixture, then provisions need to be made for increasing the quantity of fuel delivered when operating at least on higher concentrations of butanol in the fuel. In that case, it could be that considerable portion of the particle reduction would be lost due to relative enrichment (more precisely, due to adjustments to maintain a given air excess ratio). This was not, however, the goal of the study, which was directed primarily at a direct substitute of butanol or its blends in existing population of engines.

It should also be pointed out that n-butanol is used as a working fluid of condensation particle counters, therefore, unburned butanol in the exhaust may facilitate transformation of particles or nucleation during operation with high excess fuel.

This work represents the first insight into the effects of using n-butanol and its blends as a drop-in replacement fuel in small hand-held engines, and should be viewed as work in progress. The fraction of volatile particles, the particle chemical composition, and the relative toxicity of the produced particles have not been evaluated. In the case that higher shares of n-butanol would satisfy a myriad of practical considerations such as material compatibility, engine reliability and longevity, or economic aspects of butanol production, such additional studies would be a logical addition to the portfolio of knowledge.

References:

- 1. Szwaja, S., Naber, J. D.: Combustion of n-butanol in a spark-ignition SI engine. Fuel, Volume 89, Issue 7, Pages 1573-1582. 2010.
- 2. Jin, Ch., Yao, M., Liu, H., Lee, Ch. F., Ji, J.: Renewable and Sustainable Energy Reviews, Vol. 15, Issue 8, p. 4080-4106, 2011.
- 3. Gu, X., Huang, Z., Cai, J., Gong, J., Lee, Ch.:. Emission characteristics of a spark-ignition engine fuelled with gasoline-n-butanol blends in combination with EGR. Fuel, 2012, 93: 611-617.

This work was sponsored by the EU LIFE+ programme, LIFE10 ENV/CZ/651 – MEDETOX, Innovative Methods of Monitoring of Diesel Engine Exhaust Toxicity in Real Urban Traffic.

Nanoparticle emissions from a small spark ignition engine powered by n-butanol blends

Martin Pechout, Miroslav Trnka and Michal Vojtisek-Lom

Department of Vehicles and Engines, Faculty of Mechanical Engineering, Technical University of Liberec Študentská 2, 461 17 Liberec, Czech Republic - tel.+420 485 353 148, +420 774 262 854 - fax: +420 485 353 139 - michal.vojtisek@tul.cz

TECHNICKÁ UNIVERZITA V LIBERC Fakulta strojní

Background

- Butanol is fourth in homological series of alcohols
- Two of four isomers (layouts of molecule) n-butanol and iso-butanol are mentioned as a suitable fuels for spark ignition engines (for CI only when small share of butanol is used)
- N-butanol can be produced by ABE (acetone-butanol-ethanol) fermentation from biomass
- Its properties, important for utilizing as a fuel, are remarkably closer to gasoline compared to ethanol
- Increase about only 18% of fuel volume is needed form maintain the stoichiometric mixture (48% for ethanol)

Goal

To explore the effects of introducing n-butanol and its blends with gasoline as a fuel into a small hand-held equipment engine. behavior of small ordinary engine fueled by gasoline and its blends with n-butanol and neat butanol. Gaseous and particulate emissions are explored here.

Experimental

- A Honda GX-31 used as propulsion for brush cutters and other gardening equipment was tested on test bench during operation no gasoline, n-butanol and its blends.
- Parameters of the engine: displacement 0.031 dm³, max. torque: 1.64 Nm @ rpm, power: 1.1 kW @ rpm, compression ratio 8.0: 1, external mixture formation by carburetor, transistor ignition system with constant spark advancement 27° BTDC, forced air cooling, weight (dry) 3.4 kg
- •The engine was operated on idle and four load levels (25%, 50% and 75% of torque when operated on gasoline) and full load at 5000, 6000, 7000 and 8000 rpm.
- Exhaust gas pollutant were investigated by FID (HC), NDIR (CO, CO₂) and CLA (NO_x)
- Size distribution spectra of particulate matter were analyzed in sample of exhaust gas taken from partial dilution tunnel by EEPS TSI 3090_

50% load @ 5000 rpm

- gasolir

- Bu15


<u></u> Bu30 --- Bu50

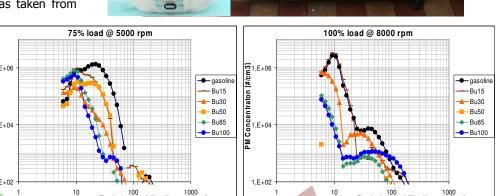
--- Bu100

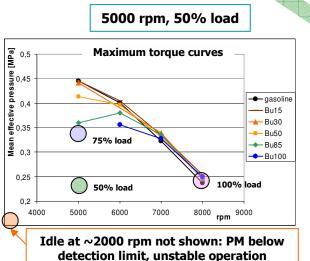
Results and Discussion

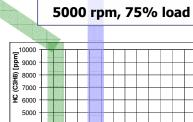
- Characteristic proportions of PM size distributions were similar for all fuels (PM size for nucleation mode)
- Prevailing decrease of PM with increasing butanol share – mainly in nucleation mode
- Changes of PM production were inconsistent with some fluctuations due to combustion instability
- Variability of results PM measured while using n-butanol is very sensitive to sampling conditions
- Presence of oscillations was observed for HC and CO (more remarkable for CO) due to combustion and operational instabilities
- Strong decrease of HC and CO concentrations with increasing nbutanol share was recorded
- Decrease in production of HC, CO and PM, partially due mixture enleanment from rich mixture for operating on gasoline to lean mixture for operation on butanol
- Cold startability degrades with higher shares of n-butanol (results not shown here)

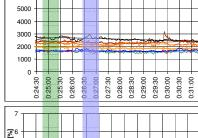
Gasoline N-butanol Ethanol RON 95 94 110 810 Density [kg·m-3] ~740 790 Lower heating value [kJ·kg-1] 42.9 33.0 26.8 Latent heat of vaporization [kJ·kg-1] 380-500 716 904 C₂H₅OH Chemical formula C₄H₉OH Viscosity [mm²·s⁻¹] 0.4-0.8 3.6 1.5 Boiling point [°C] 118 78 Stoichimetric air/fuel ratio [-] 9.0 14.7 11.2

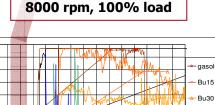


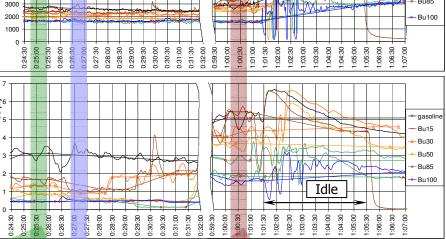












Conclusions

- An ordinary, non-modified small hand-held spark ignition engine was successfully operated on 15-100% of n-butanol in gasoline, with a small decrease in power.
- With increasing share of n-butanol, mixture was enleaned, resulting in lower emissions of HC, CO and PM, with additional changes in emissions caused by fuel properties.
- Particulate emissions generally decreased with increasing share of n-butanol, with some anomalies.

