

sensors Operational and Performance Demands for a **Low-Cost Periodic Technical Inspection Number Analyzer**

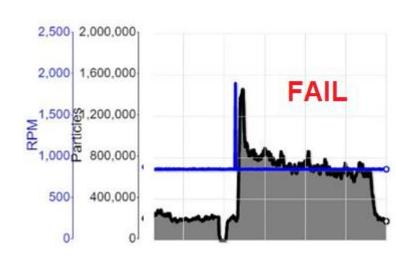
22nd ETH Conference on Combustion Generated Nanoparticles Zurich, June 19-21st 2018

Automotive Particle Bench Dr David R Booker, Oliver Franken², Michael Heuser²

Sensors Inc., Sensors GmbH²

Automotive Particle Analyzer







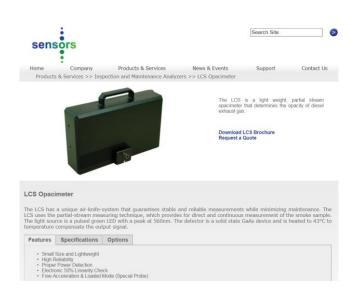


Periodic Technical Inspection

Current PTI test procedures (based on opacity), as specified in UNECE Regulation 24 and UNECE Regulation 83 are **NO LONGER** suitable for detecting relevant levels of **malfunctioning** or **tampering** in modern vehicles with advanced emission control systems.

Sensors' Smoke Meter

To date 35,000+ Devices sold





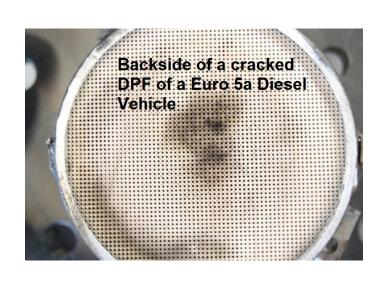
Particle Number PTI Analyzer

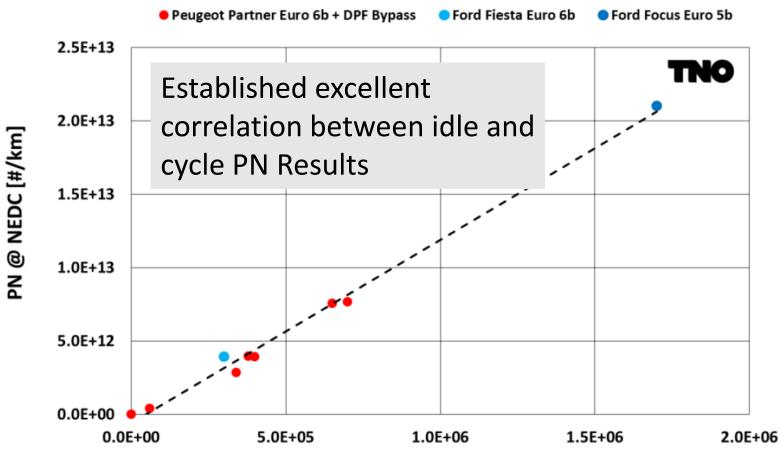




TNO studies

TNO report | TNO 2017 R10530 | 1.0 | 1 May 2017 TNO report | TNO 2016 R10735v2 | 10 October 2016





PN at low idle speed {t>60s} [#/cm³]



The German PTI Program Starting on 01/01/2021

35,000 Garages

Heft 19 – 2017 **852**

Nr. 158 - Änderung der Richtlinie für die Durchführung der Untersuchung der Abgase von Kraftfahrzeugen nach Nummer 6.8.2 der Anlage VIIIa Straßenverkehrs-Zulassungs-Ordnung (StVZO) (AU- Richtlinie)

 Muster eines Nachweises über die Durchführung der AU nach Anlage VIII StVZO

> Bonn, den 20. September 2017 LA 27/7355.2/2

Zur Weiterentwicklung der Abgasuntersuchung wird die AU-Richtlinie geändert. Diese Änderungen werden nachstehend im Benehmen mit den zuständigen obersten Landesbehörden bekannt gegeben und sind ab dem 01.01.2018 anzuwenden.

2.

..1.2.

The goal of changing this directive is to the implementation of a mandatory exhaust measurement of all vehicles which are subject to periodical emission inspection. By this the possibility of a 2-stage process for the periodical emission inspection of vehicles with OBD is canceled. Independent of the OBD inspection result the measurement of the exhaust emissions is now also mandatory for vehicles which have an OBD available.

••••

As a further step the implementation of a particle number measurement for vehicles with compression ignition is scheduled. The enforcement of these measures will be implemented step by step due to the required preparation work to be conducted.

munniner sinu.



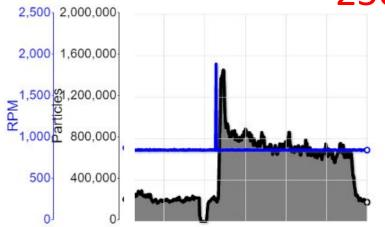
PTI Testing – Example Observations



FAILED PTI

1DLE TEST PROCEDURE

250,000 #/cm3 Limit



Test Sequence

- (1) Snap Acceleration
- (2) Wait for PN to Stabilise
- (2) Measure 3 x 1 Minute Averages

7.3E+05-7.0E+05-6.6E+05

Pass/Fail Threshold Assumed to be at 250,000 #/cm3

WIFI Connection TO PC
Bluetooth Connection to OBD (eg RPM, Coolant Temp and MAF)



Test Procedure still to be Defined by Member States (For example, - False Pass / Fail Risks)






Automotive Particle Bench


Automotive Particle Bench (APB)

Robust Mixing CPC (PNC)
Integrated Ejector Diluter (PND2)
Microprocessor Controlled
Optics Contamination Protection
Linux Computer (wifi, Bluetooth OBD, evaluation unit)
Low Cost, Accurate, Robust for field use.

Can be calibrated to fulfil ISO 27851:2015

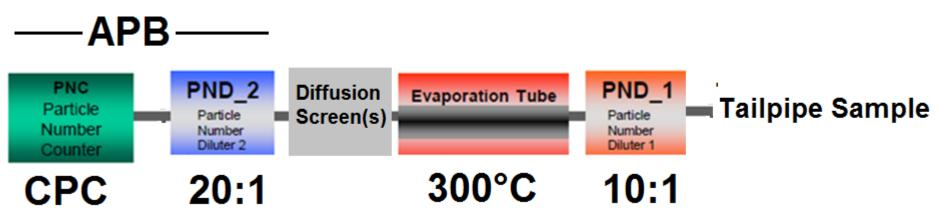
- Affordable (low cost in volume)
- ISO defines 12 month validity
- Simple daily checks
- intrinsically linear
- adjustable d50 (15 to 32nm)







Automotive Particle Analyzer



- PND1: 10:1
- VPR (300C)
- PND2: 20:1
- PNC (CPC)
- Bluetooth OBD
- Wifi GUI
- IPA Tank for prolonged use





Automotive Particle Analyzer

SPECIFICATIONS					
Operating Temperature	5 °C to 40 °C				
Operating Humidity	0 to 95%				
Particle Counter Technology	Mixing CPC - IPA (working Fluid)				
APB Maximum Concentration APA (with additional ejector diluter)	600,000 #/cm³ 6,000,000 #/cm³				
Min Particle Size	d50 15-32 nm (Default 23nm) Configurable using external diffusion screens				
Warm Up Time	≤ 15 min @ 20°C				
Zero Drift	N/A – No Drift				
Resolution	0.1 #/cm ³				
Gas Temperature Range	0 – 650 °C				
Storage Temperature	-32 °C to 55°C				
APB Acoustic Noise	< 60 dBa				
Accuracy	±10% absolute				
Software and Coms	Web-based or Rs232				
Data Acquisition Rate	1 Hz				
APA Dimensions (HxWxL)	280 (394 with stand) x 457 x 127 mm 11 (15.50 with stand) x 18 x 5 in				
APA Weight	16 kg (35 lbs)				
APB Dimensions (HxWxL)	235 x 380 x 90 mm 9.25 x 15 x 3.5 in				
APB Weight	5.6 kg (12 lbs)				
APB Power Input	12 VDC (provided by AC PSU)				
APB Power Consumption < 60 W					

- PND1: 10:1
- VPR (300C)
- PND2: 20:1
- PNC (CPC)
- Bluetooth OBD
- Wifi GUI
- IPA Tank for prolonged use







PTI Device(s) Calibration / Validation

Unlike our RDE PEMS PN
which uses Butanol, our PTI
PN CPC uses Iso-Propanol
Alcohol (IPA)



Method:

The Particle Number Counter (PNC) was calibrated according to the principles of ISO 27891:2015 using the methods described in Ricardo Energy & Environment Procedure WI/46.02-PNC. The PNC calibration was carried out with 70 and 23nm nominal diameter carbonaceous particles. The efficiency of the Particle Number analyser (PN analyser) was determined using 100, 70, 50, 41, 30, 23 and 15 nm nominal diameter carbonaceous particles. Calibrations marked 'Not UKAS Accredited' in this certificate have been included for completeness.

International Laboratory Accreditation Co-operation

The United Kingdom Accreditation Service (UKAS) is one of the signatories to the International Laboratory Accreditation Co-operation (ILAC) Arrangement for the mutual recognition of test reports, calibration certificates & inspection reports.

This certificate is issued in accordance with the laboratory accreditation requirements of the United Kingdom Accreditation Service. It provides traceability of measurement to the SI system of units of measurement realised at the National Physical Laboratory or other recognised national metrology institutes. This certificate may not be reproduced other than in full, except with prior written approval of the issuing laboratory.



PTI Device(s) Calibration / Validation at Ricardo-AEA

CERTIFICATE OF CALIBRATION

Certificate	PMC337			
Page	2	of	4	pages

PNC Status

Instrument on Test Details:

 Make:
 Automotive Particle Bench
 Previous Calibration Certificate Ref:
 New Ur Model:

 Model:
 CPC_V1
 Previous Calibration Date:
 N/A

 Serial Number:
 Unknown
 Previous Calibration Aerosol Used:
 N/A

 Firmware Version
 1052

PNC Temperatures and Pressures

	Measu	Measurement		Expected		
	As Found	As Left	Units	Low Limit	High Limit	Status
Saturator Temperature	33.3	33.8	°C	31.5	33.5	OK
Condenser Temperature	15.0	14.9	°C	14.5	15.5	OK
Sample Flowrate	0.012	0.012	slpm	-	-	

Mean Instrument Zero Reading:

			Expected		
Average particle concentration detected over 5 minute sampling		Units	Low Limit	High Limit	Status
period.	0.110	p/cc	0	1.0	OK

Particle Number Counter (PNC) Detection Efficiency

Description of calibration method for detection efficiency

Detection efficiency of the PNC on test is calibrated by measuring its performance against a transfer standard PNC in single particle count mode. Both the instrument on test and the transfer standard PNC are challenged with a size and charged-defined particle sample of a well-controlled thermally pre-treated monodispersed soot aerosol which is size determined by a traceably verified scanning mobility particle sizer. The aerosol counting efficiency at a defined particle size, is measured over a concentration range from zero to no more than 10,000 particles cm⁻³ in single count mode, the PNC on test detection efficiency is determined from the reciprocal of the gradient averages at the particle sizes measured (1/gradient).

Range of Calibration

Up to 10 000 cm⁻³ (Calibration Determined for Stated Calibration Range to Convert Measured PNC Concentration to the Reference concentration)

CERTIFICATE OF CALIBRATION

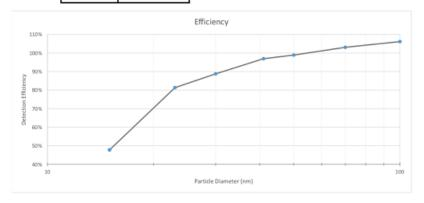
Certificate	PMC337			
Page	3	of	4	pages

PNC Linearity Check

Particle counting efficiency against d _{so} =10 nm transfer standard							
Diameter (nm)	Efficiency	x _{nir.} (a₁-1)+a₀ ≤5% max	Standard Error of Estimate (SEE) ≤10% max	Correlation coefficient			
70	103.1%	2.24%	4.74%	0.983			
23	81.3%	0.80%	2.68%	0.992			

PNC Detection Efficiency

Component 1, PNC				
Particle size (nm)	Efficiency			
15	48%			
23	81%			
30	89%			
41	97%			
50	99%			
70	103%			
100	106%			





Can a simplified field-based calibration be implemented for CPC PTI Devices?

- Why CPC Technology
 - Well-designed CPC's are Intrinsically Linear
 - Particle size dependency "above cut-point" essentially zero
 - De facto standard in vehicle homologation (Test Cell and RDE PN Measurements)
 - Swiss PTI Program a success story using TSI NPET (CPC)
 - Performance is predictable, reliable and deterioration factors are very low and well-established
 - Calibration methodology established e.g. ISO 27891:2015
 - nstrument calibration experience from PMP, RDE PN PEMS
 - Can meet the price criteria for PTI

YES – Metrology Data already Exists

- For example System Flow checks with tracer gas
- For example CPC Span by co-location with a reference CPC device

0401

13



National Metrology Institute's Ready for Particle Number

- Currently only a small handful of organizations are NMI accredited for the calibration of particle number counters.
 - Swiss Institute of Metrology (METAS, Swiss)
 - Ricardo-AEA, UK (UKAS, ilac-MRA NPL, UK)
 - National Metrology Institute of Japan (NMIJ)




 For the German PTI Program, the PTB (Federal German Metrology Institute) will be responsible for "approving and checking" the PTI devices

6/21/2018



Example – Ricardo-AEA Uncertainty Budget

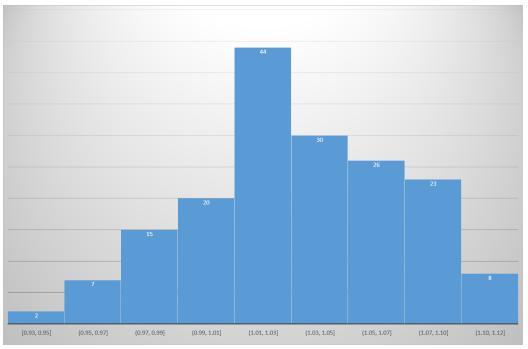


- Reference CPC
 - Inlet flow rate repeatability
 - Year on year drift at each diameter of interest (NMI calibration coefficients, 7 % expanded relative uncertainty (k=2, 95 % confidence)
- Splitter bias (assessed according to ISO27891)
- Flow meter
 - Uncertainty from calibration certificate (ISO17025 accredited)
 - Year on year drift
 - Repeatability in use
- Electrostatic Classifier
 - Year on year drift at each diameter of interest (NMI validation)
- Dilution factor
 - Method repeatability at maximum and minimum dilution conditions

7.6 % expanded relative uncertainty (k = 2, 95 % confidence)



CPC Technology - Stability Over Time



CERTIFICATE OF CALIBRATION

Telephone: 01235 861343

Page 1 of 4 pages
of Signatory


Mr. Jason Southgate
Dr. Ian Marshall

- Population of 47 individual CPCs
- Multiple calibrations over a **7 year period** with mini-CAST generated, thermally conditioned particles
- Total of 175 separate calibrations
- Includes the effects of service, repair, cleaning, wick changes, etc.
- ISO 17025 accredited calibration method
- 7.6 % expanded relative uncertainty (k = 2)
- Population coefficient of variation 4 %



Conclusions

- CPC Technology Suitable for PTI
 - Initial market concern was PRICE would be too high compared to alternative technologies (e.g. Light Scattering).
 - Several suppliers with CPC technology expected to participate / sell in the EU member state PTI programs.
- Calibration and Stability over prolonged period very important
- Calibration Metrology (PMP, RDE PN PEMS, ISO) mature
- Harmonisation to Vehicle Type Approval



THANK YOU